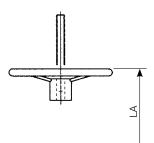


Actuators and Accessories for Wey Knife Gate Valves

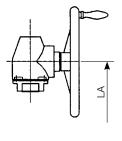
2.20.30

Square nut

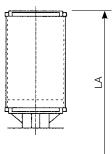
Handwheel



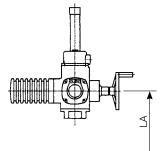
Bevel gear with handwheel or crank handle



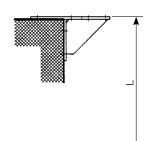
Cylinder pneumatic or oil-hydraulic



Electric actuator

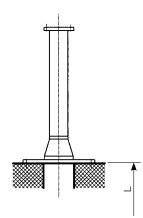


Top wall bracket



Wall bracket

Floor stand



LA = Dimension from center line pipe to top of actuator L = Dimension from center line pipe to operating floor level

Special slide couplings can be provided for all stem extensions of non-rising design to compensate for site discrepancies.

Floor stands can be provided with complete limit switch kits and also with a position indicator scale, upon request.